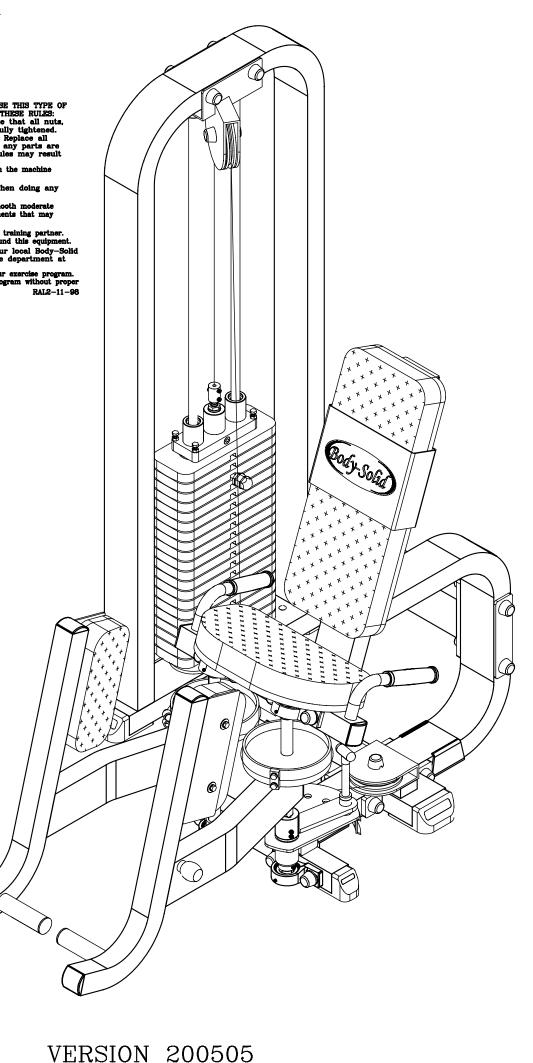
STH-1100G

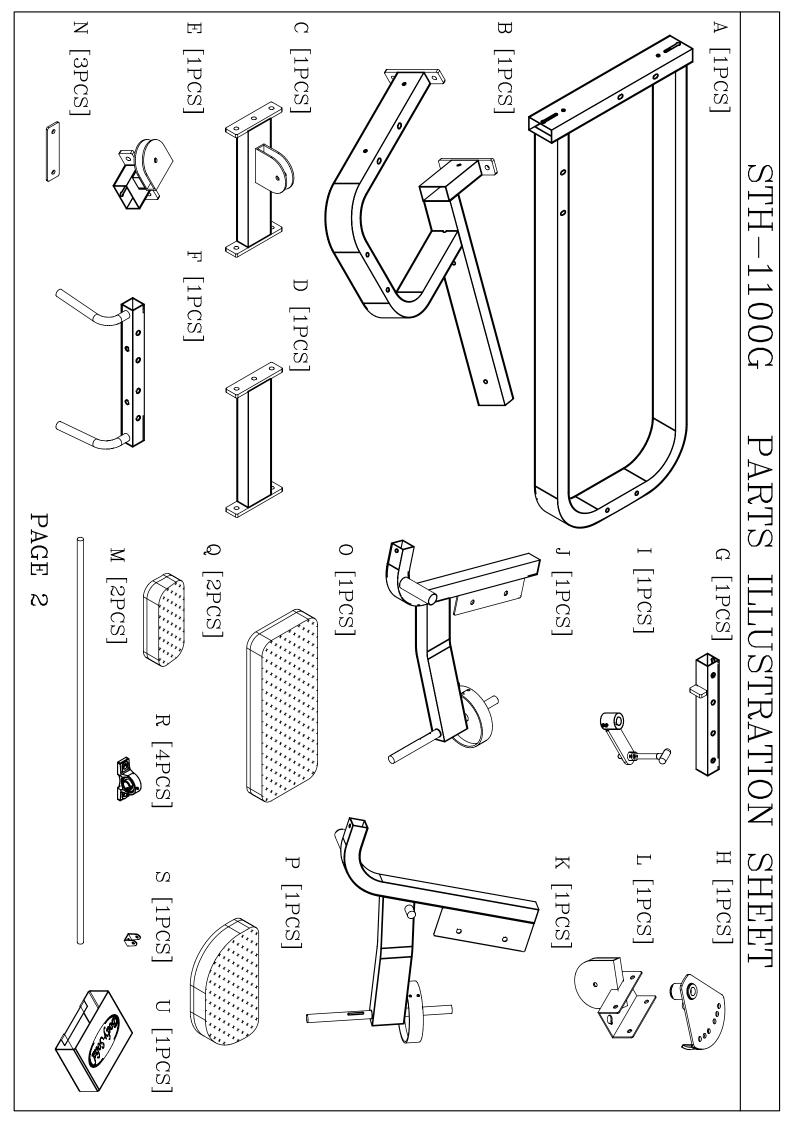
- THERE IS A RISK ASSUMED BY INDIVIDUALS WHO USE THIS TYPE OF EQUIPMENT. TO MINIMIZE RISK, YOU MUST FOLLOW THESE RULES:
 Inspect equipment before each workout. Checke that all nuts, bolts, screws and pop pins are in place and fully tightened. Also, before use, check cables for signs of wear. Replace all worn parts immediately. Never use machine if any parts are damaged or missing. Failure to follow these rules may result in serious injury.
 Keep clear of the cables and all moving parts when the machine is in use.
 Alway make sure all Snap links are cleard that down any series of the cables of the cables and all moving parts when the machine is in use.

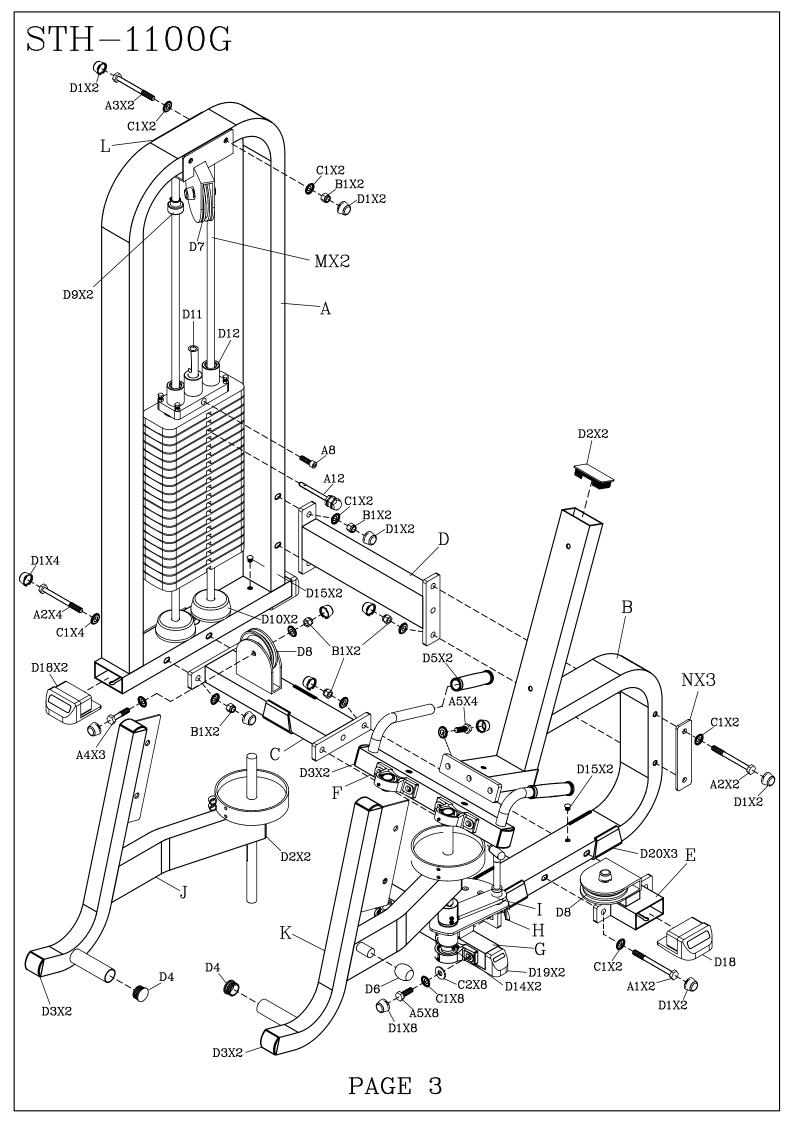
- Always make sure all Snap Links are closed when doing any cable/pulley exercises.
 Exercise with care. Perform your exercises at a smooth moderate pace; never perform jerky or uncoordinated movements that may cause injury.

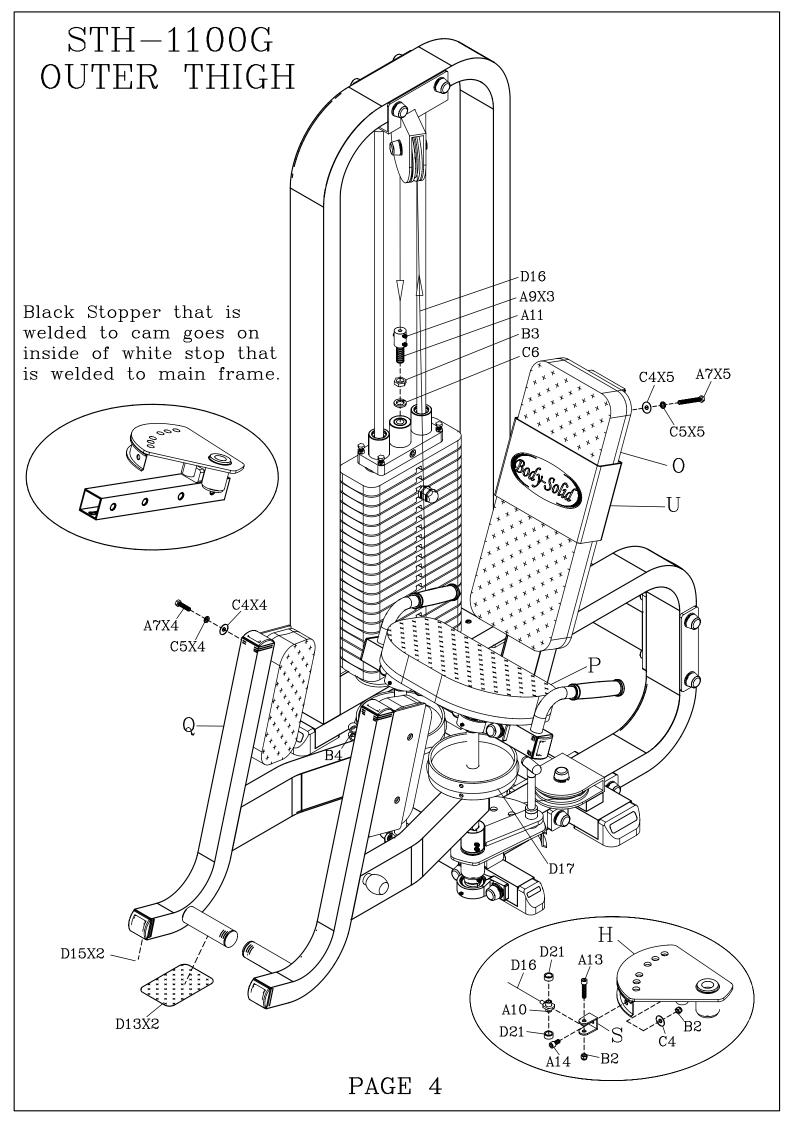
- cause injury.
 5. It is recommended that you should workout with a training partner.
 6. Do not allow children or minors to play on or around this equipment.
 7. If unsure of proper use of equipment, call your local Body-Solid distributor or the Body-Solid customer service department at 1-800-856-3113.
 8. WARNING: Consult your physician before starting your exercise program. Without proper instruction.

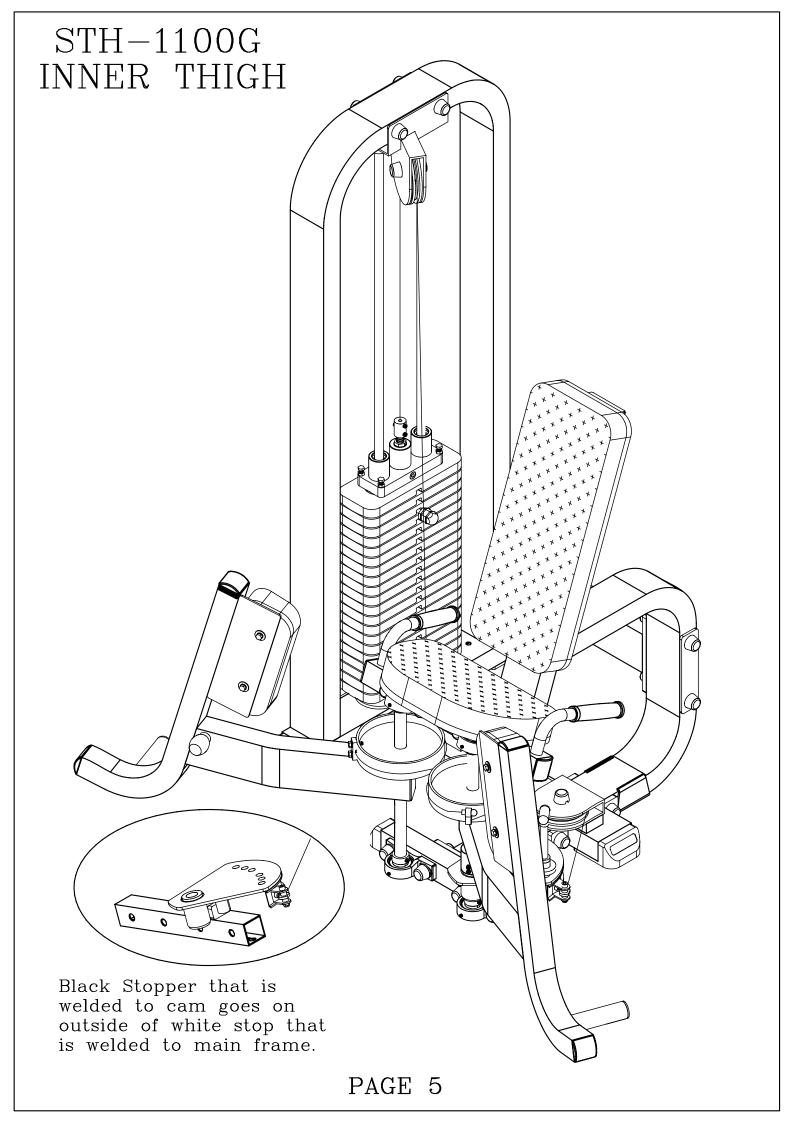


	PAGE	
5 6 7 8		
D16 D17 D18 D19 D20 D21	■ C6. 5/8 SPRING WASHER[1PCS]	0
	C5. $5/16$ " SPRING WASHER[0
D11 D12 D13 D14 D15	C4. 5/	0
ø13.5X8L STEEL BUSHING (8110-014)-	C2. $1/2$ " (I.D)WASHER	0
\bigcirc D20. 2"X4" RUBBER DOUNT (9212-009)-[C1. $1/2$ " ROUND END CAP WASHER $$ [3]	0
D18. 2"X4" FOOT END CAP (9211-028)[3PCS]	B3. 5/8" LOCK NUT[1PCS]	0
D17. 1275mm STEEL CABLE[B2. 5/16" NYLON LOCK NUT[) 10
D16. 3120mm STEEL CABLE[1PCS]	B1. 1/	
D8 D15. ø5/8" ROUND END CAP (9211-015) [6PCS]	A14. 5/16"X5/8" ROUND BOLT[1PCS]	0
D14. Ø1" GUIDE ROD TOP CAF	■ A13. 5/16"X1 1/2" ROUND BOLT[1PCS]	0)
D13. 95X70mm NO-SLIP TAP	A12. 10LB BALL PIN[1PCS]	
D7 D12. CHROME TOP PLATE (8400-002)[1PCS]	A11. 5/8"X1 3/4" ROUND BOLT[1PCS]	
D11. WEIG	A10. 1/2"X23 PIN[1PCS]	0
● D10. ø4" RUBBER DONUT (9310-017)[2PCS]	A9. 5/16"X3/8" SET SCREW[3PCS]	•
D^{5} D9. $\emptyset 3/4$ " GUIDE ROD TOP CAP (9211-046) [2PCS]	A8. 7/	() () () () () () () () () () () () () (
D8. ø4 1/2" PULLEY (9213-010)	. $5/16$ "X1 $1/4$ " HEX HEAD BOLT $$	
D7. ø6" PULLEY (9213-009)	■ A6. 5/16"X2 3/4" HEX HEAD BOLT	
D6. Ø1" RUBBER CANE CAP (9212-019)-	A5. 1/2"X1 1/2" HEX HEAD BOLT[1	
D5. ø1"X135L RUBBER GRIP (9212-016)-	A4. 1/2"X2 1/4" HEX HEAD BOLT	
$0. \ \emptyset 1 \ 1/2$ " ROUND END CAP ($9211-018$)[. 1/2"X5" HEX HEAD BOLT	
2"X2"X2 5+ END (AP (9211-087)[1/2"X5 1/4" HEX HEAD BOLT	3 (
" END CAP (9211-014)	A1. 1/2"X5 1/2" HEX HEAD BOLT[2PCS] العليمية A1. 1/2"X5 A	
F ILLISTRATION SHEET	STH-1100G HARDWAR	









STH-1100G INNER THIGH

